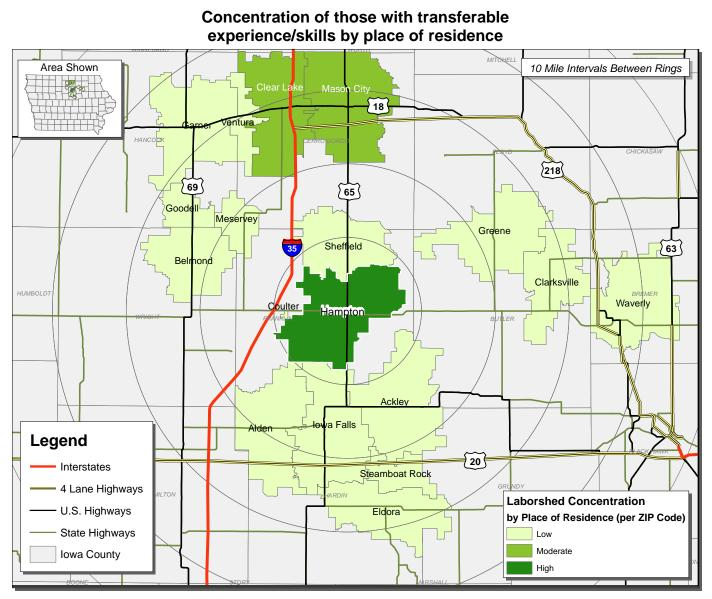
LABOR CHARACTERISTICS

Franklin County Development

METAL FABRICATION FRANKLIN COUNTY, IOWA LABORSHED AREA



Workers who have transferable experience/skills in the industry are currently commuting an average of 12 miles one way for work. Those who are willing to change/accept employment are willing to commute an average of 22 miles one way for the right employment opportunity.

For More Information Regarding the Franklin County Laborshed, contact:

IOWA WORKFORCE DEVELOPMENT Smart, Results. Franklin County Development Association Karen L. Mitchell, Director 5 1st St. S.W. Hampton, Iowa 50441 Phone: 641-456-5668 Fax: 641-456-5660 Email: fcda_director@mchsi.com www.franklincountyjowa.com

LABOR CHARACTERISTICS

METAL FABRICATION

Estimated Potential Available Labor Per Occupational Category:

Business Operations:

- Office & Administrative Support Workers, All Other - 417
- Production & Planning Clerks 139
- Stock Clerks - 273

Production:

- Managers - 415
- Supervisors 1,106
- п Assemblers & Fabricators - 560
- Cutting, Punching & Press Machine Operators 144
- Drafters, All Other - 142
- Engineers, All Other - 414
- Industrial Engineers - 141
- Inspectors 275
- Installation & Maintenance Workers, All Other 559 п
- Machinists - 138
- Maintenance & Repair Workers, General - 690
- Mechanical Engineers - 140
- Multiple Machine Operators 418
- Plant & System Operators, All Other 145 п
- Production Workers, All Other - 1,392
- Tool & Die Makers 147
- Welding & Soldering Machine Operators 137

Material Movers:

- Supervisors 562
- Heavy Truck Drivers - 1,534
- Light Truck Drivers - 270

An estimated total of

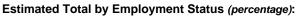
10,158 people in the Laborshed area

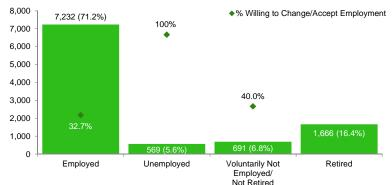
Current Benefits:

Health/Medical Insurance, 89.4% Pension/Retirement/ 401K. 57.4% Dental Coverage, 48.9% Paid Vacation, 44.7% Vision Coverage 36.2% Disability Insurance. Paid Holidays, 17.0% Paid Sick Leave, 17.0% Life Insurance, 8.5% Pension/Retirement/ 401K, 36.4% Paid Vacation, 27.3% Dental Coverage 18.2% Vision Coverage, 13.6% Paid Sick Leave, 9,1% Life Insurance, 8.5%

Flextime, 4.5%

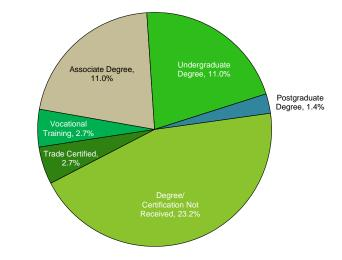
Information compiled by Iowa Workforce Development using Laborshed data released 2014.





Educational Level:

(52.0% Have an education beyond high school)



Workplace Flexibility: (by percent of interest)

- Cross-training 82.6%
- Job teams - 73.9%
- Varied shifts - 39.1%
- Job sharing - 34.8%
- Temporary work 60.9% п Seasonal work - 50.0%

Desired Benefits:

Health/Medical Insurance, 86.4%

Additional Facts:

- 71.0% paid an hourly wage
- 82.2% are/were employed full-time
- 8.2% are/were employed part-time
- 5.5% are/were self-employed
- 11.5% hold two or more jobs
- Currently working an average of 46 hours/week

Underemployment (estimated):

Total Underemployment - 8.2% (176)

- Low hours 0.0%
- п Mismatch of skills - 5.5% (118)
- п Low income - 2.7% (58)

IWD only counts individuals once when estimating Total Underemployment.

Top Advertising Media:

(for those seeking employment opportunities by use)

- Internet - 62.5%
 - www.iowajobs.org
 - www.craigslist.org
 - www.monster.com
- Local/Regional Newspapers 59.4% Globe Gazette - Mason City Hampton Chronicle
- IowaWORKS Centers 31.3%
- - Networking through friends, family or acquaintances - 21.9%

LABOR CHARACTERISTICS

METAL FABRICATION Occupational Code Median Wage Mean Wage Entry Wage Experienced Wage Occupation Assemblers and Fabricators, All Other 51-2099 \$ 13.61 \$ 9.58 \$ 15.62 \$ 13.26 \$ Coating, Painting, and Spraving Machine Setters, Operators, and Tenders 51-9121 15.76 \$ 12.93 \$ 17.18 \$ 15.68

Coating, Painting, and Spraying Machine Setters, Operators, and Tenders	51-9121	\$ 15.76	\$	12.93	\$	17.18	\$	15.68
Computer Numerically Controlled Machine Tool Programmers, Metal and Plastic	51-4012	\$ 18.30	\$	15.79	\$	19.56	\$	17.11
Computer-Controlled Machine Tool Operators, Metal and Plastic	51-4011	\$ 19.15	\$	15.92	\$	20.77	\$	19.83
Crushing, Grinding, and Polishing Machine Setters, Operators, and Tenders	51-9021	\$ 14.99	\$	11.08	\$	16.95	\$	14.40
Cutting and Slicing Machine Setters, Operators, and Tenders	51-9032	\$ 13.71	\$	8.20	\$	16.46	\$	14.77
Cutting, Punching, and Press Machine Setters, Operators, and Tenders, Metal and Plastic	51-4031	\$ 17.05	\$	13.58	\$	18.79	\$	17.07
Electrical Engineers	17-2071	\$ 27.66	\$	25.37	\$	28.81	\$	26.70
Electricians	47-2111	\$		13.50		21.30	\$	18.90
Electromechanical Equipment Assemblers	51-2023	\$ 21.67	\$	14.35		25.33	\$	19.82
First-Line Supervisors of Helpers, Laborers, and Material Movers, Hand	53-1021	\$ 23.63				27.53		22.06
First-Line Supervisors of Mechanics, Installers, and Repairers	49-1011	\$ 26.48				29.99	\$	23.16
First-Line Supervisors of Production and Operating Workers	51-1011	\$		15.85		26.56	\$	21.37
First-Line Supervisors of Transportation and Material-Moving Machines	53-1031	\$ 23.41	\$	13.14		28.55	\$	20.72
General and Operations Managers	11-1021	\$ 39.33	\$	17.57		50.21	\$	33.87
Heaw and Tractor-Trailer Truck Drivers	53-3032	\$ 18.81	\$	12.62	\$	21.91	\$	18.14
HelpersInstallation, Maintenance, and Repair Workers	49-9098	\$ 14.30	\$	9.27		16.81	\$	13.00
HelpersProduction Workers	51-9198	\$ 13.22	\$	10.08	*	14.79	\$	12.63
Industrial Engineering Technicians	17-3026	\$ 21.96	\$	17.02		24.43	\$	22.63
Industrial Engineers	17-2112	\$	*	25.72	+	35.42	\$	30.44
Industrial Machinery Mechanics	49-9041	\$ 17.36	\$	12.87		19.60	\$	17.81
Industrial Production Managers	11-3051	\$ 	\$	22.99	+	43.93	\$	36.52
Industrial Truck and Tractor Operators	53-7051	\$	\$	11.02		16.58	\$	14.28
Inspectors, Testers, Sorters, Samplers, and Weighers	51-9061	\$ 14.14	\$	10.28	\$	16.07	\$	11.63
Installation, Maintenance, and Repair Workers, All Other	49-9099	\$	\$	13.18		21.79	*	17.32
Laborers and Freight, Stock, and Material Movers, Hand	53-7062	\$ 12.04	\$	8.61		13.75	\$	11.83
Light Truck or Delivery Services Drivers	53-3033	\$ 13.43	\$	8.45	\$	15.92	\$	10.82
Machine Feeders and Offbearers	53-7063	\$	\$	10.97		17.54	\$	15.41
Machinists	51-4041	\$ 18.12		13.73		20.32	•	18.97
Maintenance and Repair Workers, General	49-9071	\$ 17.29	\$	13.25		19.31	\$	17.29
Maintenance Workers, Machinery	49-9043	\$ 21.71	\$	15.80		24.66	\$	23.26
Mechanical Drafters	17-3013	\$ 21.04	\$	15.96	\$	23.59	\$	20.12
Mechanical Engineers	17-2141	\$ 30.56	\$	21.73		34.97	\$	27.84
Office and Administrative Support Workers, All Other	43-9199	\$ 24.79	\$	19.14	\$	27.62	\$	23.69
Office Clerks, General	43-9061	\$ 12.52	\$	8.93	\$	14.31	\$	12.36
Packaging and Filling Machine Operators and Tenders	51-9111	\$ 14.51	\$	9.78	\$	16.87	\$	14.00
Packers and Packagers, Hand	53-7064	\$ 12.09	\$	9.72	\$	13.27	\$	11.75
Production, Planning, and Expediting Clerks	43-5061	\$ 19.13	\$	13.72	\$	21.84	\$	18.28
Rolling Machine Setters, Operators, and Tenders, Metal and Plastic	51-4023	\$ 18.48	\$	16.32	\$	19.57	\$	18.04
Shipping, Receiving, and Traffic Clerks	43-5071	\$ 13.86	\$	9.34	\$	16.12	\$	13.01
Stock Clerks and Order Fillers	43-5081	\$ 10.73	\$	8.17	\$	12.01	\$	9.56
Team Assemblers	51-2092	\$ 13.67	\$	10.69		15.16	\$	13.70
Tool and Die Makers	51-4111	\$	\$	15.21	\$	21.50	\$	19.67
Transportation, Storage, and Distribution Managers	11-3071	\$ 31.77	\$	19.25	\$	38.03	\$	29.46
Weighers, Measurers, Checkers, and Samplers, Recordkeeping	43-5111	\$ 13.62		10.13		15.36	\$	13.03
Welders, Cutters, Solderers, and Brazers	51-4121	\$ 15.39	\$	13.09	\$	16.55	\$	15.12
, , , , , , , , , , , , , , , , , , , ,								

The 2013 Iowa Wage data for Franklin County Laborshed area was produced by the Labor Force & Occupational Analysis Bureau to provide communities local information on wages by occupation. The source of the wage and employment data is based on the May 2012 OES estimates. Additional occupational wage and employment data can be found at http://iwin.iwd.state.ia.us/iowa/OImisZine.