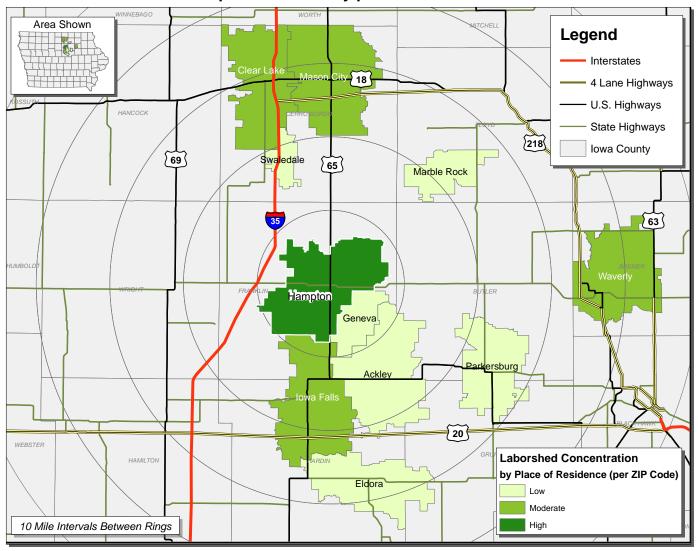
# LABOR CHARACTERISTICS Franklin County Development

# INFORMATION TECHNOLOGY

## FRANKLIN COUNTY, IOWA LABORSHED AREA

### Concentration of those with transferable experience/skills by place of residence



Workers who have transferable experience/skills in the industry are currently commuting an average of 11 miles one way for work. Those who are willing to change/accept employment are willing to commute an average of 19 miles one way for the right employment opportunity.

For More Information Regarding the Franklin County Laborshed, contact:

**Franklin County Development Association** 

Karen L. Mitchell, Director 5 1st St. S.W. Hampton, Iowa 50441

Phone: 641-456-5668 Fax: 641-456-5660 a director@mchsi.com

Email: fcda\_director@mchsi.com www.franklincountyiowa.com



### LABOR CHARACTERISTICS

### INFORMATION TECHNOLOGY

### Estimated Potential Available Labor Per Occupational Category:

#### **Business Operations:**

- Managers 282
- Clerks 560
- Customer Service Reps 136
- Data Entry Keyers 279
- Desktop Publishers 137
- Office & Administrative Support Workers, All Other 422
- Receptionists 556
- Secretaries 1,253

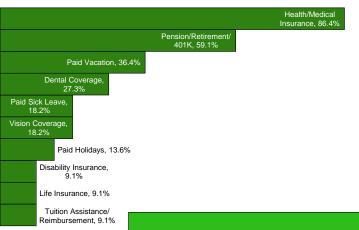
#### Computers:

- Managers 139
- Computer Occupations, All Other 280
- Computer Operators 140
- Computer Programmers 137
- Computer Systems Analysts 138
- Computer User Support Specialists 281

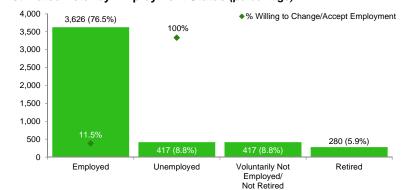
### An estimated total of 4,740 people in the Laborshed area



#### **Current Benefits:**

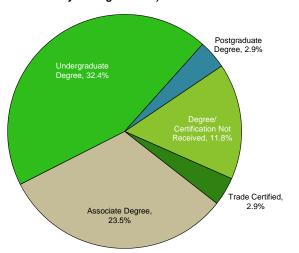


#### Estimated Total by Employment Status (percentage):



#### **Educational Level:**

(73.5% Have an education beyond high school)



#### Workplace Flexibility:

(by percent of interest)

- Job teams 85.7%
- Cross-training 71.4%
- Job sharing 42.9%
  Varied shifts 28.6%
- Varied shifts 28.6%
   Temporary work 71.4%
- Temporary work 71.4%Seasonal work 57.1%
  - **Desired Benefits:**

Insurance, 100%

#### **Additional Facts:**

- 78.1% paid an hourly wage
- 58.8% are/were employed full-time
- 26.5% are/were employed part-time
- 7.7% hold two or more jobs
- Currently working an average of 36 hours/week

#### nefits: Underemployment (estimated):

Total Underemployment - 2.9% (29)

- Low hours 0.0%
- Mismatch of skills 2.9% (29)
- Low income 0.0%

IWD only counts individuals once when estimating Total Underemployment.

#### **Top Advertising Media:**

(for those seeking employment opportunities by use)

- Internet 72.4%
  - www.linkedin.com
  - www.monster.com
- Local/Regional Newspapers 34.5%
  - Globe Gazette Mason City
  - Waterloo-Cedar Falls Courier
- Networking through friends, family or acquaintances - 24.1%
- IowaWORKS Centers 13.8%

Paid Time Off, 33.3%

Paid Vacation, 33.3%

Prescription Drug Coverage, 33.3%

Stock Options, 33.3%

Information compiled by lowa Workforce Development using Laborshed data released 2014.

### LABOR CHARACTERISTICS

# **INFORMATION TECHNOLOGY**

Occupation	Codhalional Meal	Wade	Entry	W. Be	Wage	erienced .	Median	Wage	
Administrative Services Managers	11-3011	\$	29.58	\$	19.31		1.72	\$	27.50
Computer and Information Systems Managers	11-3021	\$	46.85	\$	31.82	\$ 54	.37	\$	46.15
Computer Network Support Specialists	15-1152	\$	24.53	\$	19.52	\$ 27	7.03	\$	23.03
Computer Operators	43-9011	\$	12.83	\$	9.97	\$ 14	.25	\$	12.94
Computer Programmers	15-1131	\$	25.03	\$	15.27	\$ 29	.90	\$	25.72
Computer Systems Analysts	15-1121	\$	32.73	\$	19.95	\$ 39	9.11	\$	32.91
Computer User Support Specialists	15-1151	\$	18.07	\$	11.79	\$ 21	.22	\$	17.06
Customer Service Representatives	43-4051	\$	15.40	\$	10.20	\$ 18	3.00	\$	15.00
Data Entry Keyers	43-9021	\$	13.65	\$	11.72	\$ 14	.61	\$	13.37
Information and Record Clerks, All Other	43-4199	\$	15.90	\$	13.41	\$ 17	7.15	\$	15.86
Network and Computer Systems Administrators	15-1142	\$	26.49	\$	19.08	\$ 30	0.20	\$	26.22
Office and Administrative Support Workers, All Other	43-9199	\$	24.79	\$	19.14	\$ 27	.62	\$	23.69
Office Clerks, General	43-9061	\$	12.52	\$	8.93	\$ 14	.31	\$	12.36
Receptionists and Information Clerks	43-4171	\$	11.27	\$	8.06	\$ 12	2.87	\$	11.03
Software Developers, Applications	15-1132	\$	32.99	\$	25.73	\$ 36	6.62	\$	31.25

The 2013 lowa Wage data for Franklin County Laborshed area was produced by the Labor Force & Occupational Analysis Bureau to provide communities local information on wages by occupation. The source of the wage and employment data is based on the May 2012 OES estimates. Additional occupational wage and employment data can be found at <a href="http://iwin.iwd.state.ia.us/iowa/OlmisZine">http://iwin.iwd.state.ia.us/iowa/OlmisZine</a>.