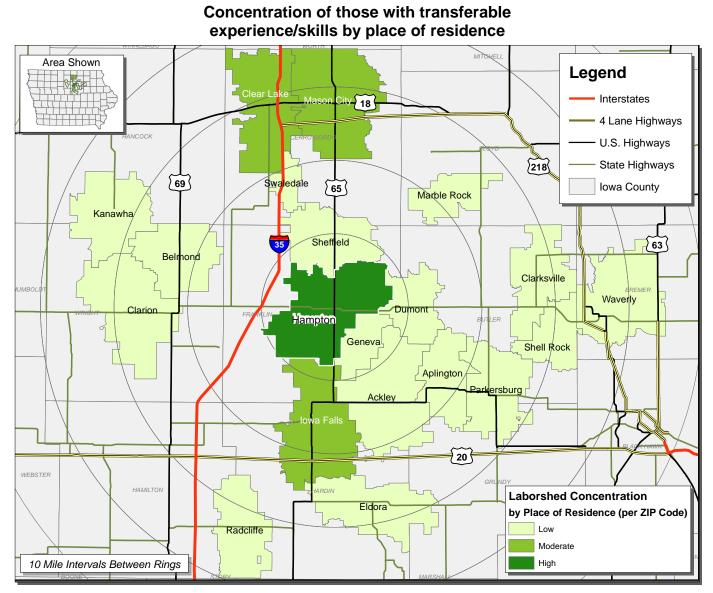
ABOR CHARACTERISTICS

CALL CENTERS FRANKLIN COUNTY, IOWA LABORSHED AREA



Workers who have transferable experience/skills in the industry are currently commuting an average of 8 miles one way for work. Those who are willing to change/accept employment are willing to commute an average of 17 miles one way for the right employment opportunity.

For More Information Regarding the Franklin County Laborshed, contact:

IOWA WORKFORCE DEVELOPMENT Smart, Results. Franklin County Development Association Karen L. Mitchell, Director 5 1st St. S.W. Hampton, Iowa 50441 Phone: 641-456-5668 Fax: 641-456-5660 Email: fcda_director@mchsi.com www.franklincountyjowa.com

Franklin County

Development

* 12

IABOR CHARACTERISTICS

CALL CENTERS

Estimated Potential Available Labor Per Occupational Category:

Business Operations:

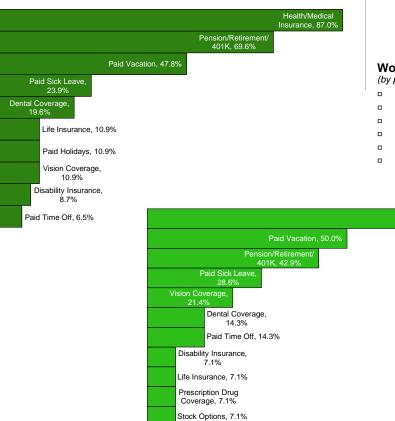
- Managers 1,257 Supervisors - 972
- **Business Operations Specialists - 283**
- Clerks - 1,120
- Computer Operators - 133
- Computer Programmers - 140
- Computer User Support Specialists - 280
- Customer Service Reps 131
- Data Entry Keyers 279
- Human Resources Assistants 139
- п Office & Administrative Support Workers, All Other - 421
- Secretaries - 1,117
- Telecommunications Equipment Installers & Repairers 141

Sales:

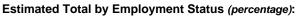
- Managers - 137
- Supervisors - 1,254
- Advertising Sales Agents 134
- Insurance Sales Agents 550
- Salespersons - 554
- Sales Reps 286 Sales & Related Workers, All Other - 973
- **Telemarketers - 138**

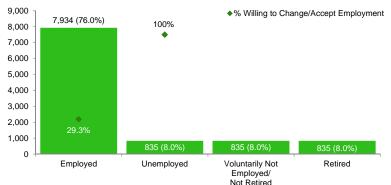
An estimated total of 10,439 people in the Laborshed area

Current Benefits:



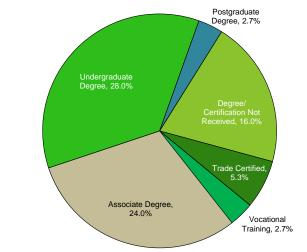
Information compiled by Iowa Workforce Development using Laborshed data released 2014.





Educational Level:

(78.7% Have an education beyond high school)



Additional Facts:

Workplace Flexibility: (by percent of interest)

- Cross-training 72.7%
- Job teams 68.2%
- Job sharing 40.9%
- Varied shifts 27.3%
- Temporary work 68.2%
- Seasonal work 45.5%

Desired Benefits:

Health/Medical

surance 92.99

hours/week

Underemployment (estimated): Total Underemployment - 9.3% (206)

59.4% paid an hourly wage

12.0% are/were self-employed

15.8% hold two or more jobs

57.3% are/were employed full-time

26.7% are/were employed part-time

Currently working an average of 39

- Low hours 1.3% (29) Mismatch of skills - 8.0% (177)
- Low income - 0.0%

IWD only counts individuals once when estimating Total Underemployment.

Top Advertising Media:

(for those seeking employment opportunities by use)

- Internet - 70.1%
 - www.monster.com
 - www.careerbuilder.com
 - www.linkedin.com
- Local/Regional Newspapers 46.3% Globe Gazette - Mason City
 - Hampton Chronicle
 - The Des Moines Register
- Networking through friends, family or acquaintances - 32.8%
- IowaWORKS Centers - 20.9%

LABOR CHARACTERISTICS

CALL CENTERS

		Wage	\sim	、				Wage	
Administrative Services Managers	11-3011	\$	29.58		19.31	+ -	4.72	\$	27.50
Advertising Sales Agents	41-3011	\$	19.41	\$	11.13	•	3.55	\$	14.04
Bookkeeping, Accounting, and Auditing Clerks	43-3031	\$	14.54		10.42		6.60	\$	14.07
Business Operations Specialists, All Other	13-1199	\$	25.91	\$	14.09	• •	1.82	\$	22.99
Computer Operators	43-9011	\$	12.83	\$	9.97	-	4.25	\$	12.94
Computer Programmers	15-1131	\$	25.03	\$	15.27		9.90	\$	25.72
Computer User Support Specialists	15-1151	\$	18.07	•		*	1.22	\$	17.06
Customer Service Representatives	43-4051	\$	15.40		10.20	\$ 1	8.00	\$	15.00
Data Entry Keyers	43-9021	\$	13.65		11.72	*	4.61	\$	13.37
Eligibility Interviewers, Government Programs	43-4061	\$	24.89	\$	21.95	\$ 2	6.36	\$	26.39
First-Line Supervisors of Non-Retail Sales Workers	41-1012	\$	32.42	•	17.20		0.02	\$	27.16
First-Line Supervisors of Office and Administrative Support Workers	43-1011	\$	21.72	\$	15.26	\$ 2	4.95	\$	21.25
First-Line Supervisors of Retail Sales Workers	41-1011	\$	16.43	\$	11.42	\$ 1	8.94	\$	15.40
General and Operations Managers	11-1021	\$	39.33	\$	17.57	\$ 5	0.21	\$	33.87
Human Resources Assistants, Except Payroll and Timekeeping	43-4161	\$	17.16	\$	14.30	\$ 1	8.59	\$	16.85
Insurance Sales Agents	41-3021	\$	21.10	\$	11.42	\$ 2	5.94	\$	18.09
Interviewers, Except Eligibility and Loan	43-4111	\$	11.47	\$	8.32	\$ 1	3.04	\$	10.86
Office and Administrative Support Workers, All Other	43-9199	\$	24.79	\$	19.14	\$ 2	7.62	\$	23.69
Office Clerks, General	43-9061	\$	12.52	\$	8.93	\$ 1	4.31	\$	12.36
Parts Salespersons	41-2022	\$	17.69	\$	13.56	\$ 1	9.76	\$	17.62
Receptionists and Information Clerks	43-4171	\$	11.27	\$	8.06	*	2.87	\$	11.03
Retail Salespersons	41-2031	\$	13.20	\$	8.17	\$ 1	5.71	\$	10.60
Sales and Related Workers, All Other	41-9099	\$	14.15	\$	8.58	\$ 1	6.93	\$	13.00
Sales Managers	11-2022	\$	47.76	\$	27.82	\$ 5	7.73	\$	43.14
Sales Representatives, Services, All Other	41-3099	\$	13.11	\$	8.58	\$ 1	5.37	\$	10.68
Sales Representatives, Wholesale and Manufacturing, Except Technical and Scientific Products	41-4012	\$	29.91	\$	15.19	\$ 3	7.28	\$	25.24
Sales Representatives, Wholesale and Manufacturing, Technical and Scientific Products	41-4011	\$	50.59	\$	28.67	\$6	1.55	\$	44.72
Secretaries and Administrative Assistants, Except Legal, Medical, and Executive	43-6014	\$	13.42	\$	9.47	\$ 1	5.40	\$	12.84
Securities, Commodities, and Financial Services Sales Agents	41-3031	\$	31.44	\$	13.63	\$ 4	0.34	\$	22.00
Telemarketers	41-9041	\$	9.87	\$	8.11	\$1	0.74	\$	8.99

The 2013 Iowa Wage data for Franklin County Laborshed area was produced by the Labor Force & Occupational Analysis Bureau to provide communities local information on wages by occupation. The source of the wage and employment data is based on the May 2012 OES estimates. Additional occupational wage and employment data can be found at http://iwin.iwd.state.ia.us/iowa/OlmisZine.